Keep this information

**Victory** Points



Life Points

You are a giant monster, and you want to become King of New York! Compete against other immense creatures, and destroy everything in your path. In order to win, attack your enemies, crush highrises, buy new abilities, become a star, and keep an eve on the army: The humans haven't thrown in the towel vet....

RICHARD GARFIELD

# CONITENTIS

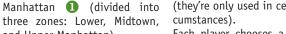
- 1 rulebook
- 1 gameboard 🚺
- 64 cards **2** + 2 special cards: Statue of Liberty and Superstar
- 46 tokens 🚯 (13 Web, 13 Jinx, 5 Souvenir, 15 Carapace).
- 8 dice (6 black and 2 green) ④
- 6 Monster boards 🚯
- 6 cardboard figures + 6 plastic stands 6
- A bunch of Energy cubes 7
- 45 Building/Unit tiles (8)



The goal of the game is to become King of New York. The game ends as soon as a Monster has earned **20 Victory Points (** $\bigstar$ **)** or if it is the last Monster standing.

Place the gameboard **1** in the middle of the table, accessible to all players. This represents the City of New York, comprising five distinct boroughs: Staten Island **1**, The Bronx **1**, Queens 🕕, Brooklyn 🕕 and





and Upper Manhattan). Shuffle all the cards **(2)** except the two special cards together to form a face-down deck. Put the top three cards of the deck face-up on the table near the deck and the tokens. Place the two special cards, Statue of Liberty and Superstar, face-up beside the deck.

Place the tokens **(3)** beside the board. They will be used for certain card effects.

Put the six black dice **4** in the middle of the table. Keep the two areen dice to the side

(they're only used in certain cir-

Each player chooses a Monster, takes its figure **6** and its Monster board **5**, and sets the dials to 10 Life Points and 0 Victory Points.

Form a pool of the Energy cubes 7.

Shuffle all the Building tiles (8) together, and form stacks of three Buildings, Building-sideup. Place three of these stacks in each borough of New York. Don't look at the buildings below the top one; they will be revealed as the destruction ensues.



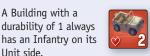
Each tile depicts a Building on one side and a Unit on the other. These are things that the Monsters can destroy.



1 Durability: The number of 🖀 required to destroy it.

2 Reward for destroying it.

- If the tile you destroy is a **Building**, flip it over to its Unit side, and place it in the borough. - If the tile you destroy is a Unit, remove it from the board.

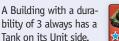


A Building with a durability of 2 always has a Jet on its Unit side.

A Building with a

Unit side.

durability of 1 always





# HOW TO PLAY

Players take turns in clockwise order.

To see who goes first, each player rolls the six black dice and the two green dice. Whoever rolls the most Attacks (<sup>1</sup>) starts the game.

Starting with the first player, and going clockwise: Place your Monster in the borough of your choice, except Manhattan. There can be no more than two Monsters in any borough.

Note: From here on out, the rules and cards will refer to the players as Monsters.

#### ON YOUR TURN:

- 1. Roll the Dice (up to 3 times)
- 2. Resolve the Dice (mandatory)
- 3. Move (generally optional, but sometimes mandatory)

DICE EFFECTS

叡

**Description of the dice:** 

Each die has 6 symbols.

Energy 🗲

: Destruction

You gain 1 Energy cube

(4) for each 4 you

you want to use them.

You deal 1 damage to

Monster(s) for each  $\checkmark$  you roll.

Monsters outside Manhattan.

all Monsters in Manhattan.

- If vou are in Manhattan each 举

you roll deals damage to all

- If you are not in Manhattan

each 🕊 you roll deals damage to

Each 🕊 causes any Monster(s)

damaged to lose 1 Life Point

If a Monster loses its last Life

Point (), it is eliminated.

ATTACK

(1♥).

Attack

ENERGY

roll.

- 4. Buy Cards (optional)
- 5. End Your Turn



#### 1. ROLL THE DICE

On your turn, roll the dice up to three times.

For your first roll, you use the six black dice (you roll the green dice only when a card allows you to). For your second and third rolls (both optional), you can reroll any or all of the dice (even ones that you chose to keep on a previous roll).

#### 2. RESOLVE THE DICE

After your final roll, the symbols on the dice indicate your actions for this turn.

If there are no Monsters in

turn, you don't inflict any

Manhattan at the start of your

You can resolve the dice in any order. However all dice of the same type must be resolved before resolving another type.

#### 3. MOVE

- If no one is in Manhattan you must move there. When you arrive in Manhattan, you must place your Monster on Lower Manhattan on the 2-4 space.
- If another Monster is anywhere in Manhattan, you have two options: You can move to any borough that doesn't already have two Monsters in it (except Manhattan), or you can just stay in your borough.
- If you were already in Manhattan, advance to the 2-4 space in the next zone up in Manhattan.

**Note:** Once you are in Upper Manhattan, you no longer move during this phase.

place it in the same borough. If

there are still Buildings in the

stack, this will reveal a new one.

You can destroy the new Building

immediately if you have enough

If you have enough 🆀 to destroy

a Building or a Unit, you must do

so; however you are not required

• Example: Captain Fish rolls 📽

🖀 🖀 🆀. He is in Queens, where

there are 3 Buildings visible: a

Hospital 2, a High-Rise 2, and a

*High-Rise 1. He decides to destroy* 

the High-Rise 1 and High-Rise 2

to earn 3 🗙 .He still has 🖀 left,

but the Buildings revealed are a

Hospital 3 and a High-Rise 2. He

can't destroy any more Buildings

with the 🆀 he has left.

to optimize your 🖀.

🖀 remaining.

Note: If you were already in Manhattan, you may not move to another borough (unless you have been damaged by another Monster's attack).

### YLBUY CARDS

After moving, you can buy one or more cards from those available. You are also welcome to spend 2 Energy cubes  $(2\frac{4}{2})$  to discard the three available cards and reveal three new ones.

You can buy and/or discard cards in any order you like, and as many times as you want, as long as you have the Energy cubes to do so.



# CELEBRITY

If you roll fewer than happens. If you roll 🖗 🙀 🐼 or more, you take the Superstar card, and place it in front of you. You immediately gain  $1 \bigstar +1 \bigstar$  per 🙀 beyond the first three.

From now on, as long as you have the Superstar card in front of you, each  $\bigotimes$  you roll earns you  $1 \bigstar$ .

As soon as another Monster rolls a  $\overline{\alpha}$   $\overline{\alpha}$ , he steals the Superstan card from you.



#### OUCH!

If you roll at least 🥵, the military opens fire:

- If you rolled 🛃, the Units in your borough attack you. You take 1 damage per Unit tile in your borough.

Each time you buy a card, immediately reveal a replacement for it from the deck.

• Example: Kong has 104 and doesn't like the cards currently available. He spends 24 to discard the three cards and reveal the next three. He still has 84 and sees an interesting card that costs 3%. He buys it and reveals a new card. He still has 5% which he decides to keep for another turn.

## 5 END YOUR TURN

Certain card effects activate during this phase. This is the end of your turn. Pass

the dice to the player on your left.



- If you rolled 😫 😫, the Units in your borough attack all the Monsters in your borough (including you, of course). Each Monster in your borough takes 1 damage per Unit tile in your borough.

- If you rolled 👯 👯 👹 or more, all Units in the entire city attack. Each Monster takes 1 damage per Unit tile in his borough.

Moreover, by rolling 🔮 👹 or more, you trigger a counterattack by the entire army, and you become the defender of the city! The Statue of Liberty comes to life and teams up with you. Take the Statue of Liberty card and place it in front of you. As long as you have the Statue of Liberty card in front of you, you have an extra 3  $\bigstar$ . You lose the extra 3  $\bigstar$  as soon as you lose the Statue of Liberty.



: Heal 🧡 HEAL : Celebrity : Ouch!

() that you've lost, unless you are in Manhattan.

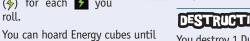
A Monster cannot have more than 10 .

You destroy 1 Durability

the borough that you are in for each 🖀 you roll. The Durability of a Building or Unit indicates the number of 🏶 you must roll to destroy it on your turn. When you apply as many Destruction Points as the Unit or Building's Durability, it is destroyed. You gain as many 🖈 (for High-Rises or Tanks),  $\oint$  (for Power Plants or Jets), or 🤎 (for Hospitals or Infantry) as indicated on the tile.

When you destroy a Building, turn it over to its Unit side, and

damage, even if you roll 🕊 Each 💙 you roll allows you to heal 1 Life Point



of a Building or Unit in

When you destroy a Unit, take it and put it in front of you. You cannot destroy a Unit on the same turn that it appears.

副



## CARD DESCRIPTION

(1): The cost of a card is in the upper-left corner, and is paid in Energy cubes (∳).



Keep these cards face-up for the remainder of the game unless indicated otherwise.



effects immediately, then discard the card.

#### • Dice resolution example:

Kong is in Manhattan. It is Capt. Fish's turn. Capt. Fish rolls the dice, and gets the following on his first roll:

 ▲ 

 ▲ 

 ▲ 

 ▲ 

 ▲ 

 ▲ 

 ▲ 

 ▲ 

 ▲ 

 ▲ 

 ▲ 

 ▲ 

 ▲ 

 ▲ 

 ▲ 

 ▲ 

 ▲ 

 ▲ 

 ▲ 

 ▲ 

 ▲ 

 ▲ 

 ▲ 

 ▲ 

 ▲ 

 ▲ 

 ▲ 

 ▲ 

 ▲ 

 ▲ 

 ▲ 

 ▲ 

 ▲ 

 ▲ 

 ▲ 

 ▲ 

 ▲ 

 ▲ 

 ▲ 

 ▲ 

 ▲ 

 ▲ 

 ▲ 

 ▲ 

 ▲ 

 ▲ 

 ▲ 

 ▲ 

 ▲ 

 ▲ 

 ▲ 

 ▲ 

 ▲ 

 ▲ 

 ▲ 

 ▲ 

 ▲ 

 ▲ 

 ▲ 

 ▲ 

 ▲ 

 ▲

 ▲

 ▲

 ▲

 ▲

 ▲

 ▲

 ▲

 ▲

 ▲

 ▲

 ▲

 ▲

 ▲

 ▲

 ▲

 ▲

 ▲

 ▲

 ▲

 ▲
 <li

He keeps the 🔯 🏘 and rerolls the other four dice, trying to take the Superstar card. Now he has:



He has one roll left. This time, he decides to keep the 2 and reroll the other three. Now he has:



• Resolution of the dice: Capt. Fish uses 
☐ to destroy a High-Rise and 
☐ ☐ to destroy an Infantry. He gains 1☆ (for the High-Rise) and 1♥ (for the Infantry). He removes the Infantry and turns over the High-Rise to its Unit side, which is another Infantry. He puts it in his borough.

His deals 1 damage to him.

His deals 1 damage to Kong, who is currently in Manhattan. (If Capt. Fish had been the one in Manhattan, he would have dealt 1 damage to all other Monsters.) Kong remains in Manhattan.

Capt. Fish does not gain because he only got one and he doesn't have the Superstar card.

Capt. Fish got neither  $\heartsuit$  or  $\checkmark$ , so he doesn't heal any  $\heartsuit$ , and he doesn't qain any Energy cubes.

Capt Fish does not move, and chooses not to buy any cards, so this is the end of his turn. He passes the dice to the player on his left.

#### CONTROLLING MANHAUTUAN

No Monsters start the game in Manhattan.

If there are no Monsters in Manhattan at the end of your turn, you must move into Manhattan.

Note: The three zones of Manhattan — Lower, Midtown, and Upper — form a single borough. Therefore, there can be only one Monster in Manhattan, regardless of which zone it's in. Buildings and Units in Manhattan are accessible to the Monster in Manhattan regardless of zone. Similarly, allows Units in Manhattan to attack the Monster in Manhattan, regardless of zone.

If you are attacked while you are in Manhattan, you may flee Manhattan, to leave your place to the Monster that attacked you (he must move into Manhattan during his movement). You still take any damage he deals you. This is this only way you can leave Manhattan.

**Note:** A Discard card that directly damages you is not an attack.

If an attack eliminates you while you are in Manhattan, the Monster that attacked you must move into Manhattan during his Move step.

> During his move step, a Monster in Manhattan advances to the next zone's 2–4 space.

When a monster enters Manhattan, place his figure in the 2–4 space in Lower Manhattan.

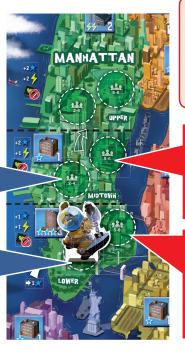
#### EFFECTS OF MANHATITAN

Being in Manhattan provides advantages and inconveniences:

- You earn 1☆ when you seize control of Manhattan (⇒1☆). Place your figure in Lower Manhattan.
- At the start of your turn, you earn a number of and , according to which zone of Manhattan you occupy:
- Lower = [+1 1, +1 ]
- Midtown = [+2 🖈, +1 🌮]
- Upper = [+2 1, +2 ]
- While in Manhattan, you cannot use to heal, but it can still serve to trigger other game effects; and you can always use cards to heal yourself ( ).

In addition, the targets of your attacks are determined automatically by where you are:

- If you are in Manhattan, your deals damage to all Monsters outside Manhattan.
- If you are outside Manhattan, your  $rac{4}{2}$  deals damage to all Monsters in Manhattan.



# END OF THE GAME

The game ends at the end of a turn if a Monster has reached 20 Victory Points and survived, or if there is only one Monster still in the game. The Monster with 20 are or who is the last survivor wins the game and is crowned King of New York.

If all Monsters are eliminated in the same turn, nobody wins.

# ADVANCED RUES

These are rules for 5–6 experienced Monsters.

In a 5- or 6-player game, there can be two Monsters in Manhattan. The rules are the same for these two Monsters. Having one additional place for the Monsters is quite significant when you have so many Monsters stomping about.

- When a card or an effect targets the Monster in Manhattan, it affects all Monsters in Manhattan.
- If Manhattan has fewer than two Monsters during your move step, you must move into Manhattan.
- Just as in the normal game, only the very first Monster on the very first turn is unable to inflict any damage. If Manhattan is only occupied by one Monster, the attacking Monster deals damage to the Monster in Manhattan, and then must move into Manhattan, too.

When you move into

Manhattan, you normally move into the 2–4 space. If there is already a Monster in a 2–4 space regardless of the zone he is in, you must move into the 5–6 space.

There are effectively two tracks: 2–4 and 5–6. The Monster on 2–4 advances to the next 2–4 space. The Monster on 5–6 advances to the next 5–6 space.

When you are playing with 5–6 Monsters, if any 2–4 space is already occupied, the second Monster who enters Manhattan places his figure on the 5–6 space of Lower Manhattan.



- When you progress in Manhattan, you move along the same type of space: If you are on 2-4, you will advance to the next 2-4; if you are on 5-6, you will advance to the next 5–6. Remember, there can only be two Monsters in Manhattan at once!
- If the Monsters in Manhattan are attacked, the Monster on the 2-4 space says whether he will flee. If he flees Manhattan, he goes to the borough of his choice (provided it doesn't already have two Monsters in it), and the Monster on the 5-6 space moves to the 2-4 space in his current zone, unless he also decides to flee.
- If the Monster in the 2–4 space is eliminated, the Monster on the 5-6 space automatically moves to the 2-4 space in his current zone.

• If the elimination of a Monster means that fewer than five Monsters remain in the game, from now on, there can be only one Monster in Manhattan. If there are still two Monsters in Manhattan, the one on the 5–6 space automatically moves out of Manhattan to the borough of his choice which doesn't have two Monsters in it.

# CLARIFICATIONS

Whenever a card depicts a number followed by  $\bigstar$ , this indicates the number of Victory Points you earn by buying it.

- It's possible to reach  $20 \ddagger$  but die due to some card effects. You must survive your entire turn in order to win. If all the Monsters are eliminated in the same turn... everybody loses!
- No cards permit you to have more than 10 unless they explicitly say that you can exceed 10.
- Certain Discard cards are linked to a borough, and they cost  $1\frac{4}{5}$  less if you are in the right borough when you buy them.
- Statue of Liberty and Superstar are Goal cards. You earn them exclusively by rolling a particular combination, and you lose them if someone else rolls that combination.

You must roll 👯 👯 & to take Statue of Liberty. You immediately gain 3  $\bigstar$ . You immediately lose  $3 \bigstar$  if you lose Statue of Liberty.



You must roll 🕸 🙀 🖄 to take Superstar.



You immediately gain  $1 \bigstar$ ,  $+1 \bigstar$ for each additional 🙀 that you just rolled.

While you have this card, you gain  $1 \bigstar$  for each 🙀 you roll.

• Attack/Attacking/Attacker: A Monster is considered an attacker if it deals at least one damage with **V** from the dice; otherwise, the Monster is not attacking. If a card increases the damage from an attack, it only does so if the Monster deals at least 1 damage already.

Cards that deal damage as soon as they are purchased (such as General Ellis) are not considered attacks. Thus, this sort of damage does not enable Monsters in Manhattan to flee;

# SUMMARY OF A GAME TURN

On your turn, you must follow these steps in order:

- **0.** Earnings. If you are in Manhattan or if you have Keep cards that give you earnings at the start of your turn, collect them now.
  - If you are in Manhattan, you gain the 🛧 and 🗲 indicated in the zone you occupy.
  - Resolve Keep cards that have effects at the start of the turn.
- 1. Roll the dice

Roll the dice up to 3 times.

#### 2. Resolve the dice

You choose the order in which the dice are resolved, but you must resolve all dice of one type before moving on to the next. If you get at least 🥵, you trigger an attack from the army.

#### 3. Move

- You must enter Manhattan if there is no Monster there.
- If Manhattan is already occupied, you can either move to any borough that doesn't already have two Monsters, or stay where you are.
- If you were already in Manhattan, you must advance to the next zone.
- 4. Buy cards
  - You can buy cards by spending Energy.

#### 5. End of your turn

If you are still alive and you have  $20 \star$  or you are the last Monster standing, you win! Otherwise, end your turn by passing the dice to the player on your left.

similarly, cards that affect attacks cannot be played in response to such damage.

- Damage: Lose 🧡
- Eliminated: Having 0 (or fewer).
- in Manhattan, you may yield your place only if a Monster attacks you. If a card forces or allows a Monster to leave Manhattan (such as *Subway*), the enter Manhattan.
- Reroll: Reroll as many of the dice as you wish, one time, unless the card specifies that you can only reroll one die.

ATTACK FROM

🔆 : Take 1 damage per Unit

😫 😫 : You and the other

Monster in your borough

each take 1 damage per

😤 👯 🕵 Each Monster

damage per Unit in its

borough and you take the

Unit in your borough.

everywhere takes 1

Statue of Liberty.

THE ARMY

in your borough.

©2014 IELLO USA LLC. IELLO, KING OF NEW YORK, and their logos are trademarks of IELLO USA LLC. ©2014 ORIGAMES. ORIGAMES and its logo are trademarks of ORIGAMES. Warning: This product contains small parts that can be swallowed and may not be suitable for use by children under 36 months. THIS PRODUCT IS NOT A TOY. NOT INTENDED FOR USE BY PERSONS 3 YEARS OF AGE OR YOUNGER. Made in China. Jeu en anglais. Importé au Canada par IELLO USA LLC, 5550 Painted Mirage Rd., Suite 320, Las Vegas, NV 89149, USA.

# CREDITS

Game Design: Richard Garfield

Game Development: Richard Garfield, Skaff Elias, Koni Kim, and Guillaume Gille-Naves

Art & Colors: Igor Polouchine, Régis Torres, Arnaud Launay, Mathieu Rebuffat, Charlotte Bey, Alexey Yakovlev, and Sébastien Lamirand.

Series Directors: Cédric Barbé & Patrice Boulet Project Manager: Gabriel Durnerin

Translation: Nathan Morse Revisions: Russell Grieshop

### Rob Watkins, Andrew Gross, and the scourge of Manhattan – Schuyler Garfield.

Development, Design, & Packaging: ORIGAMES Coordination, Debugging, & Layout:

Art Director & Monster Design:

Playtesting France: Cédric Barbé, Gabriel Durnerin, Ludovic Papais, Théo Rivière, Stéphane Brissaud, Vincent Vandelli, Justine Bejo, Rodolphe Gilbart, Théodore Polouchine, Frédéric Vasseur, Elliot Gille-Naves, Roman Grolleau, and Timothée Simonot.

5550 Painted Mirage Rd. Suite 320 Las Vegas, Nevada 89149 USA

#### www.iellogames.com

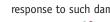
**IELLO** 

9 Avenue des Érables - Lot 341 54180 Heillecourt FRANCE www.iello.info









- Flee/Drive Out: When you are next monster who moves must

IELLO USA LLC

Playtesting US: Mons Johnson, Bill Rose, Chip Brown,

Guillaume Gille-Naves

Igor Polouchine

